


CHECKERBOARD COLLECTION —

18"X18" CHECKERBOARD

Field Tile sold by full boxes



Spider Grey Honed



- Statuario Colorado Honed

Dolomite Honed



Lincoln Silver Honed







Imperial Danby Honed


18"x18"x3/8" Honed Field Tile

Dynasty White	11.25 sf per box	#HUDWH18
Calacatta Gold	13.5 sf per box	#MCCGH18
Calacatta Oliva	11.25 sf per box	#STCALOLH18
Nero Marquina	11.25 sf per box	#NMH18
Silia Grey	13.5 sf per box	#GVH18
Zorba Green	13.5 sf per box	#ZGH18
Calacatta Lincoln	13.5 sf per box	#COCLH18
Calacatta Golden	13.5 sf per box	#COCGH18

Bianco Carrara	13.5 sf per box	#MCBCH18
Vanilla Ice	13.5 sf per box	#VIH18
Spider Grey	13.5 sf per box	#SGH18
Statuario Colorado	13.5 sf per box	#COSCH18
Dolomite	11.25 sf per box	#DOLH18
Lincoln Silver	13.5 sf per box	#COLSH18
Imperial Danby	13.5 sf per box	#VTIMDH18

12"x12" Checkerboard


Field Tile sold by full boxes



24"x24" Checkerboard



Dynasty White Honed



Nero Marquina Honed



Calacatta Oliva Honed




Field Tile sold by full boxes

Calacatta Gold Honed




Silia Honed



Arabescato Honed



Imperial Danby Honed SPECIAL ORDER



Calacatta Extra Honed

24″x24″x3/8 Honed Field Tile				
Dynasty White	12 sf per box	#HUDWH24		
Nero Marquina	12 sf per box	#NMH24		
Calacatta Oliva	16 sf per box	#STCALOLH24		
Silia	20 sf per box	#GVH24		
Calacatta Gold	12 sf per box	#MCCGH24		
Arabescato	20 sf per box	#ARABH24		
Imperial Danby	20 sf per box	#VTIMDH24		
Calacatta Extra	20 sf per box	#MCCGH24EXTRA		

DOLOMITE Care and Maintenance

INSTALLATION

All natural stone products may vary slightly in color, shade, finish, and size. Perform a thorough inspection of the material upon delivery and before installation. **Use constitutes acceptance. No claims will be accepted after installation.**

Please refer to the latest version of the *TCNA Handbook for Ceramic, Glass, and Stone Tile Installation,* www.tcnatile.com, for instructions on how to install natural stone mosaic, tile, and slabs.

For best results, work with a professional, qualified tile contractor.

CARE AND MAINTENANCE

Allstone natural stone products can be cleaned with a pH neutral stone cleaner or similar mild detergent. Avoid contact with any acidic chemicals, such as vinegar, lemon juice, and abrasive cleaners, as these can etch or erode the surface of the stone.

Natural stone products are porous by nature and can absorb liquids, oils, and dirt if not properly sealed. Allstone recommends sealing the stone after installation with a high quality, penetrating/impregnating stone sealer for a natural look, or an enhancing sealer for a more enriched look. Follow the manufacturer's instructions on application; we recommend testing a small, inconspicuous area before applying the sealer to the entire installation. Reference the manufacturer's literature for how long the sealer is effective and reapply as directed to protect your natural stone installation.

USAGE

- Interior Wall
- Interior Floor
- Kitchen Backsplash
- Kitchen Counter
- Shower Wall
- Shower Floor

WARRANTY

We do not offer a warranty on our products. When properly installed and maintained, Allstone natural stone products will remain a jewel in your home for generations to enjoy. We recommend working with a professional, qualified tile contractor to ensure the longevity of your stone. Our sales team is available at any point during your installation process to offer guidance or assistance so that your end result is a masterpiece.

DISCLAIMER

Allstone does not manufacture installation products or cleaning/maintenance products. Installation, care, and maintenance instructions have been provided to our customers as an information resource only. For questions on how to handle a specific product, application instructions, and warning concerning potential health hazards, please contact the product manufacturer directly prior to usage.

